

December 18 2017

# MARKET ETHOS

The latest market insights from the Richardson GMP team



Sign up here if you do not already receive fter the Market Ethos directly into your inbox

# The Anatomy of a Bubble

Craig Basinger, Chris Kerlow, Derek Benedet, Shane Obata

Stock market bubbles don't grow out of thin air. They have a solid basis in reality, but reality as distorted by misconception. – George Soros

With the rapid rise of the price of bitcoin and other crypto currencies, the talk of bubbles has, well, bubbled to the surface. The only thing that has risen faster than bitcoin is the Google searches for 'bitcoin'. Without passing any judgement on bitcoin's next move, either higher or lower, we thought it might be insightful to take a look at past bubbles. This 'anatomy of a bubble' will look at common ingredients of environments that foster bubbles, how they inflate, their various stages and, of course, how they inevitably pop. There are many commonalities across different bubbles, but there are also differences. Begging the question, just what kind of bubble is bitcoin?

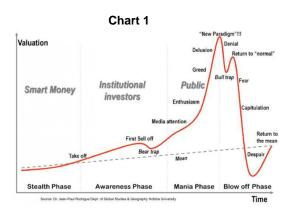
Nobel Laureate, and author of Irrational Exuberance Robert Shiller defined a bubble as "a situation in which news of price increases spurs investor enthusiasm, which spreads by psychological contagion from person to person, in the process amplifying stories that might justify the price increases and bringing in a larger and larger class of investors ... despite doubts about the real value of an investment." Bringing in the idea of a positive feedback loop certainly helps explain how prices reach exuberant levels. Feedback loops and other behavioural mistakes are critical components in every bubble in history, and it does show just how far things can go.

#### The Bubble Roadmap

We thought providing a generalized roadmap to a bubble may help investors understand how these develop. Dr. Jean-Paul Rodrigue from Hofstra University is the source of Chart 1 that provides a very neat and tidy map for the various stages and the path of a bubble. While every bubble doesn't follow this path perfectly, it does capture many of the similarities across various bubbles over the past few centuries. It really does a great job at showing how knowledge of a bubble spreads across different kinds of investors over time from a few pioneers, to smart money, to general investors and then finally to just about everyone. Hint: if your Uber driver has brought up bitcoin, you may know where we are in the chart.

### **Past Reports**

Performance Chasing
Profiting from Investor Misbehaviour
The Search for Alpha
Market Cycle: good times
Avoiding Behavioral Pitfalls
CFO's Loosening Purse Strings
Active vs. Passive
When is a sell really a buy
The Sweet Spot
Financial Gravity



MARKET ETHOS 2

#### **Common Ingredients for Bubbles**

While the roadmap may provide a useful general guide to a path, there are other aspects to bubbles that both fuel their creation and ultimately their demise. Below, we have listed a number of common characteristics which may help in comparing the current bubble to those in the past. The world never repeats itself, but it often rhymes.

**Easy Money** – The availability of plentiful easy credit has been evident in the majority of bubble over time. This contributes to the inflating of the asset price and can carry over to other assets, even those only remotely connected to the primary bubble asset.

**Leverage** – This varies from bubble to bubble, but often derivatives or other leverage tools are used to increase exposure to the bubble asset.

Regulation Inflate - Many bubble were fed by regulations that had all the right intentions but the end result was not ideal.

**New or disruptive technology** – Bubbles tend to be based on a truly disruptive change in technology or the economy. These bubbles often have a lasting economic impact.

**Extended mismatch between demand and supply** – Many bubbles are fed by rising demand and supply being too slow to react.

**Goes Global** – Even bubbles that started in isolated locations or geographies often spread globally. This becomes most evident during the deflation stage as exposures are better understood.

Broad public speculation - Once the general public gets involved feedback loops go into overdrive.

The following table provides a history of major bubbles, which characteristics were evident and a brief description of each.

Bubble	Easy Money	Leverage	Regulation Inflate	Disruptive Technology	Demand/Supply mismatch	Goes Global	Broad Public Specuation	Details
South Sea early 1700s								England granted one company a monopoly trading rights for South Amer & Indies in exchange for assuming gov debt Bubble driven by pure investor excitement about the prospects End of hostilities, peace time and low interest rates contributed Fraud was widespread as promoters jumped on the theme and company creation was widespread Margin use was widespread and general public jumped in
Tulip Mania 1630s								Burst due to lacklustre trade revenues, return to reality / fundamentals  While tulips were new to the region, clearly not a disruptive technology One type jumped from \$1k to \$20k in one month Greater fool - few planned to use tulip bulbs, simply buy and sell higher to next person Leverage and options became widespread Not just rich, general populous were investing Supply reacting to ridiculous pricing popped the tulip bubble Then leverage sped the decline
Railway Mania 1840s								Bubble created in response to a new disruptive technology, namely iron tracks and better locomotives Trigger was lower rates and repeal of regulations following South Sea Bubble Economic boom / industrial growth fed the bubble Promotion was very high from railroad companies and purchasing with leverage became widespread Rising rates helped pop the bubble
Roaring 20s 1920s								Unprecedented economic boom following WWI Automobile, radio, air travel Heavy use of margin as desire to get rich quick was strong and successful for many (temporarily) Crash triggered by Fed raising interest rates to cool economy Collapse dragged investors and banks down (they put deposits in the market)
Dotcom 1990s								Advent of the Internet was changing the way we communicate Just simple ideas could raise millions, most plans incorporated losing lots of money for many years to gain user base This bubble was widespread and global, plus spread to other industries (telecom, media) End came on the back of regulation crackdowns on monopolistic companies and rising interest rates with no prospects of fundamentals
Housing Bubble 2005-2007								Low rates and home ownership friendly regulations were key ingredients Financial innovation (CDOs) helped increase available credit substantially, increasing buyers and demand Credit plus belief home prices wouldn't go down lured many into the bubble Popped as prices stopped rising, making sub-prime refinancings impossible, cascade effect back down
Commodities 2001-2011								Rapid industrialization created extended period of rising commodity demand The supply from these industries reacts slowly, creating a demand / supply imbalance Projects which would only be viable under elevated prices were initiated Demand slowed and supply had caught up by 2011 Ventures that once looked promising became money losers

MARKET ETHOS 3

#### **Bitcoin**

Given the rise of bitcoin, from less than \$500 at the start of 2017 to \$19,217 today, most would agree there is a bubble at work. Let's go through the many common characteristics of the bubble in regards to bitcoin:

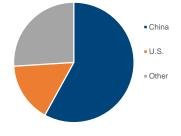
**Easy money** – The world is actually flush with easy credit thanks to unprecedented quantitative easing and historically low rates for an extended period of time.

**Leverage –** This is probably not a big factor at the moment. Most purchases are on a cash basis given largely unregulated markets and financial firms are just getting involved. Now with futures trading, this may change.

Bitcoin Mining

**Regulation Inflate –** Absolutely, but not the way you may think. Demand for bitcoin is high from countries with strict capital controls. As a result, in these countries the wealthy are using bitcoin to move capital and avoid the capital controls. Other countries' regulations to control capital are driving increased demand for bitcoin.

**Disruptive Technology –** The distributed ledger of blockchain is disruptive. Cryptocurrencies, such as bitcoin, are not disruptive to other currencies at this point. An asset that goes up 40 fold in a year is not comparable to Euro or U.S. dollars, it would be better considered a speculative digital asset. Although



Source: Cambridge University

cryptocurrencies are a disruptive technology for criminal activity by helping ease transferring money with limited detection. In fact, criminals have likely benefited greatly from the rise of bitcoin.

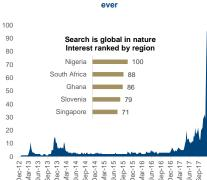
**Demand / Supply Mismatch –** The actual creation of new bitcoin is controlled by increasingly complex calculations that must be done to generate a new coin. This 'mining' as it is now called provides verification of transactions but is also rather contrived. Fire up the computer to do

Google searches for bitcoin reach highest

calculations and you get a coin. The mines are now warehouses filled with computers and the key variable is electricity costs. It's estimated 60% of mining is located in China thanks to cheap coal fired electricity. So yes, bitcoin may be helping speed global warming as 0.1% of global electricity demand is now going to bitcoin mines. That power usage equates to 3 million U.S. homes.

**Goes Global –** This has clearly occurred sometime ago. Google searches have ballooned and many are coming from all over the world.

**Broad Public Speculation –** This has certainly started. Pop-up ads on the internet, start-up companies piling into the space, the most exciting topic at holiday cocktail parties....it's all here.



### **What Next**

So where could we be on Chart 1? The first sell-off/bear trap was likely the 2013 spike and retracement. The media attention has been passed through, probably enthusiasm too. Given the rapid rise of late, our guess would be we are anywhere after enthusiasm to "New Paradigm". With the issue being who knows where and how long to go.

One caveat would be the size of this bubble is not anywhere near others....at this point. That is a good thing as if it bursts, the economic damage may not be too meaningful. Even the Tulips caused a brief depression.

#### Charts are sourced to Bloomberg unless otherwise noted.

This material is provided for general information and is not to be construed as an offer or solicitation for the sale or purchase of securities mentioned herein. Past performance may not be repeated. Every effort has been made to compile this material from reliable sources however no warranty can be made as to its accuracy or completeness. Before acting on any of the above, please seek individual financial advice based on your personal circumstances. However, neither the author nor Richardson GMP Limited makes any representation or warranty, expressed or implied, in respect thereof, or takes any responsibility for any errors or omissions which may be contained herein or accepts any liability whatsoever for any loss arising from any use or reliance on this report or its contents. Richardson GMP Limited is a member of Canadian Investor Protection Fund. Richardson is a trade-mark of James Richardson & Sons, Limited. GMP is a registered trade-mark of GMP Securities L.P. Both used under license by Richardson GMP Limited.